

anti- AGR3 antibody

Product Information

Catalog No.:	FNab00220
Size:	100µg
Form:	liquid
Purification:	Immunogen affinity purified
Purity:	\geq 95% as determined by SDS-PAGE
Host:	Rabbit
Clonality:	polyclonal
Clone ID:	None
IsoType:	IgG
Storage:	PBS with 0.02% sodium azide and 50% glycerol pH 7.3, -20°C for 12 months (Avoid repeated freeze / thaw cycles.)

Background

Required for calcium-mediated regulation of ciliary beat frequency and mucociliary clearance in the airway.Might be involved in the regulation of intracellular calcium in tracheal epithelial cells.

Immunogen information

Immunogen:	anterior gradient homolog 3(Xenopuslaevis)
Synonyms:	AG 3, AG3, AGR3, hAG 3, HAG3, PDIA18
Observed MW:	19 kDa, observed 25 kDa
UniprotID :	Q8TD06

Application

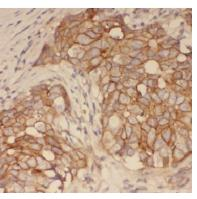
Reactivity:	Human, Mouse	
Tested Application:	ELISA, IHC, WB, IF	
Recommended dilution: WB: 1:200-1:2000; IF: 1:20-1:200; IHC: 1:20-1:200		
Image:		

Wuhan Fine Biotech Co., Ltd.

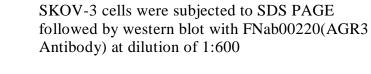
B9 Bld, High-Tech Medical Devices Park, No. 818 GaoxinAve.East Lake High-Tech Development Zone.Wuhan, Hubei, China(430206)


Tel :(0086)027-87384275 Fax: (0086)027-87800889 www.fn-test.com





Immunohistochemistry of paraffin-embedded human breast cancer using FNab00220(AGR3 antibody) at dilution of 1:50





Wuhan Fine Biotech Co., Ltd.

B9 Bld, High-Tech Medical Devices Park, No. 818 GaoxinAve.East Lake High-Tech Development Zone.Wuhan, Hubei, China(430206)

Tel :(0086)027-87384275 Fax: (0086)027-87800889 <u>www.fn-test.com</u>